

# KINDERGARTEN -GRADE 3 IDEAS FREE FOR YOU!



#### WHAT ARE WE UP TO


- ✓ Recognized a need
- ✓ Wanting to help with the process
- Providing an opportunity to contribute



## WE ARE A TEAM OF 6!

# Margo PorroRiley WestbrookAshley BennettAnne CairnsRhea VirkKelly Tjorhom

3



## RECOGNIZING A NEED



#### CREATING A FREE RESOURCE BANK FOR YOU

- Vetted resources, aligned with current curriculum
- □ A variety of delivery styles
- Spanning all 4 Primary grades to allow for personalization of learning for your students



# WANTING TO HELP IN THE PROCESS



#### GIVING YOU ALL YOU NEED TO GET STARTED

7

□ You will need a free WCLN Account

Instructions about how to access your grade level and the resources available

□ Troubleshooting



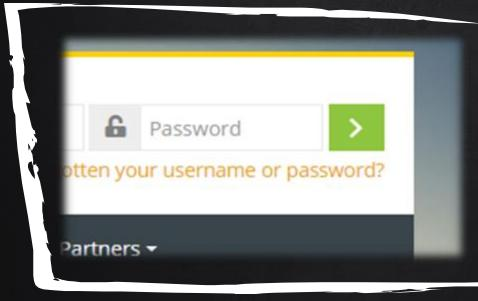
8



Go to <u>www.wcln.ca</u>



9



- Go to www.wcln.ca
- Click on the green button in the top right hand corner



#### Is this your first time here?

Making a **free** account will allow you to:

- Preview all WCLN courses.
- Enter the Discussion Forums.
- Comment on resources.
- Subscribe to areas of interest.

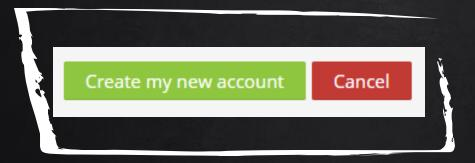
Use your school district email to make your account. If you need any help making an account, you can email brent@sawatzky.ca.

Create new account


#### Go to <u>www.wcln.ca</u>

- Click on the green button in the top right hand corner
- Click the green 'Create new account' button





- Go to www.wcln.ca
- Click on the green button in the top right hand corner
- Click the green 'Create New Account' button
- Fill out your information and click the 'Create my new account' button



# YOU'RE ALL SET

Now let's dig into the resources!



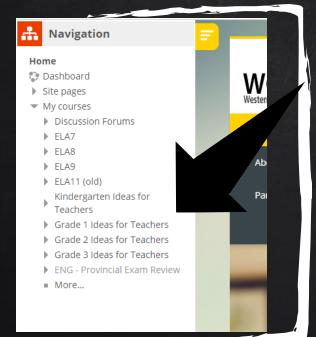
#### HOW TO GET STARTED BROWSING AND COLLECTING RESOURCES



- Once you are logged in you will arrive at the WCLN Homepage
- Click on the yellow tab button on the left hand side to open the Navigation Pane

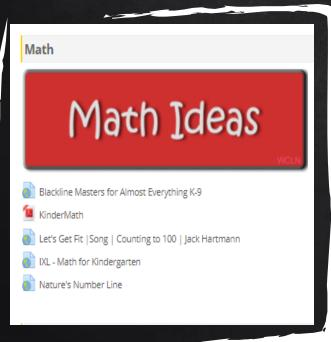


#### HOW TO GET STARTED BROWSING AND COLLECTING RESOURCES



- Once you are logged in you will arrive at the WCLN Homepage
- Click on the yellow tab button on the left hand side to open the Navigation Pane
- Click on your grade level





• Each page has 5 main subject areas:

• Math





• Each page has 5 main subject areas:

- Math
- English





• Each page has 5 subject areas:

- Math
- English
- Science





• Each page has 5 subject areas:

- Math
- English
- Science
- Social Studies



#### HOW TO GET STARTED BROWSING AND COLLECTING RESOURCES

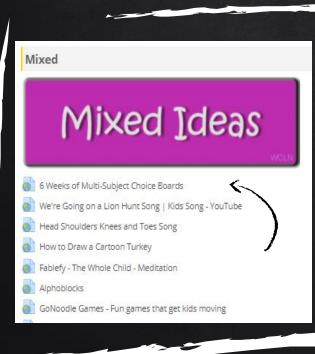
Mi	xed
	Mixed Ideas
	6 Weeks of Multi-Subject Choice Boards
	We're Going on a Lion Hunt Song   Kids Song - YouTube
	Head Shoulders Knees and Toes Song
	How to Draw a Cartoon Turkey
	Fablefy - The Whole Child - Meditation
0	Alphoblocks
	GoNoodle Games - Fun games that get kids moving

• Each page has 5 subject areas:

- Math
- English
- Science
- Social Studies
- Mixed Ideas
  - P.E.
  - Music
  - STEM/STEAM
  - Self-Reflection




#### HOW TO GET STARTED BROWSING AND COLLECTING RESOURCES



 Using this resources is as easy as clicking the links provided.

- There are:
  - Videos
  - Websites
  - GoogleDocs
  - PDFs
  - Interactive games
  - Unit plans
  - And the list is growing!





# TROUBLESHOOTING






#### HAVING TROUBLE?

### Junk Folder

## Email Support

When you sign up for your WCLN account, you will need to confirm your account. You will not be able to sign in until this has been confirmed, so, check your junk folder and make WCLN emails safe for your inbox. If you are having trouble with any other parts of the WCLN website, you can email Brent Sawatzky at brent.sawatzky@sd23.bc.ca



## PROVIDING AN OPPORTUNITY TO CONTRIBUTE



#### THREE WAYS TO CONTRIBUTE

#### Collaborate with us!

At the top of each grade level there is a Google Doc link called "share back"; a document that you can share your favorite links, videos, activities to add to our growing resource.

Google Doc link

#### Join the Forum

In your Navigation Pane, you will find a menu called 'Discussion Forums' by clicking on it you will find K-3 Ideas. Once you have joined you can share questions and discussion with other teachers and team members.

How to subscribe to Forums

## Share with your colleagues

This resource is totally free and can be shared with districts and individuals by simply sharing the link and making sure they have a WCLN account.



## Any questions?

Enjoy this resource, let us know what you think, contribute and share!!